## GaAs MMIC Low Noise Amplifier for Micro Wave Application

# HITACHI

ADE-207-217 (Z) 1st. Edition July 1996

#### Features

- Suitable for low noise amplifier of PHS (1.9 GHz)
- Low voltage and low current operation (3V, 3mA typ.)
- Low noise (1.9 dB typ.)
- High power gain (13.5 dB typ.)
- Built–in input and output matching circuits  $(50\Omega)$
- Small surface mount package (MPAK–5)

#### Outline

MPAK-5





## **Absolute Maximum Ratings** (Ta = 25°C)

Item	Symbol	Ratings	Unit	
Supply voltage	Vdd	5	V	
Maximum current	ldd	6	mA	
Power dissipation	Pd	100	mW	
Channel temperature	Tch	150	°C	
Storage temperature	Tstg	-55 to +150	°C	
Operation temperature	Topr	-20 to +70	°C	

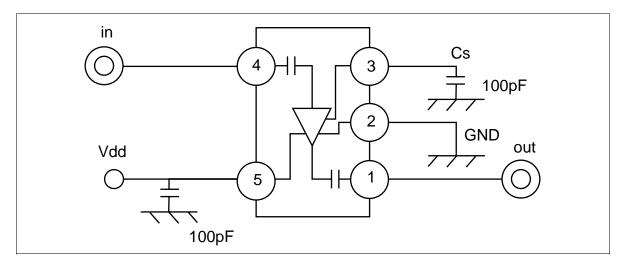
#### **Electrical Characteristics** (Ta = 25°C, Vdd = 3V)

Item	Symbol	Min	Тур	Max	Unit	Test Conditions	Pin
Quiescent current	ldd	1.5	3	5.5	mA	No signal	
Power gain	PG	11.5	13.5	16	dB	f = 1.9 GHz	
Noise figure	NF	_	1.9	2.5	dB	f = 1.9 GHz	

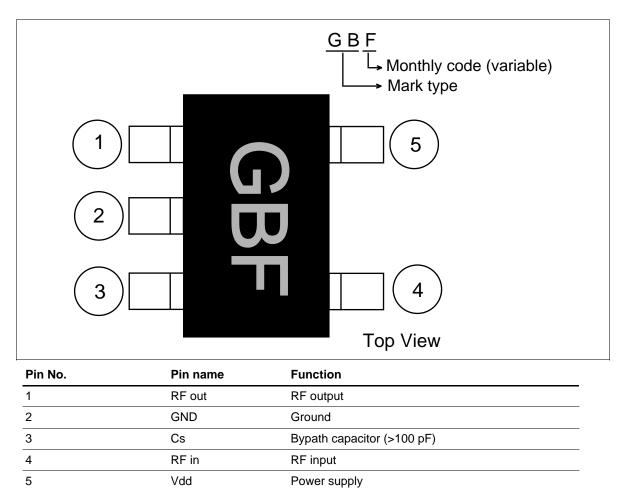
## **Typical Performance** ( $Ta = 25^{\circ}C$ , Vdd = 3V)

Item	Symbol	Тур	Unit	Test Conditions	Pin
VSWR (input)	VSWR in	1.6	_	f = 1.9 GHz	4
VSWR (output)	VSWR out	1.6	_	f = 1.9 GHz	1
3rd order intermodulation distortion	IM3	58	dB	f = 1.9 GHz, UD = 1.9006 Ghz Pin = –30 dBm	

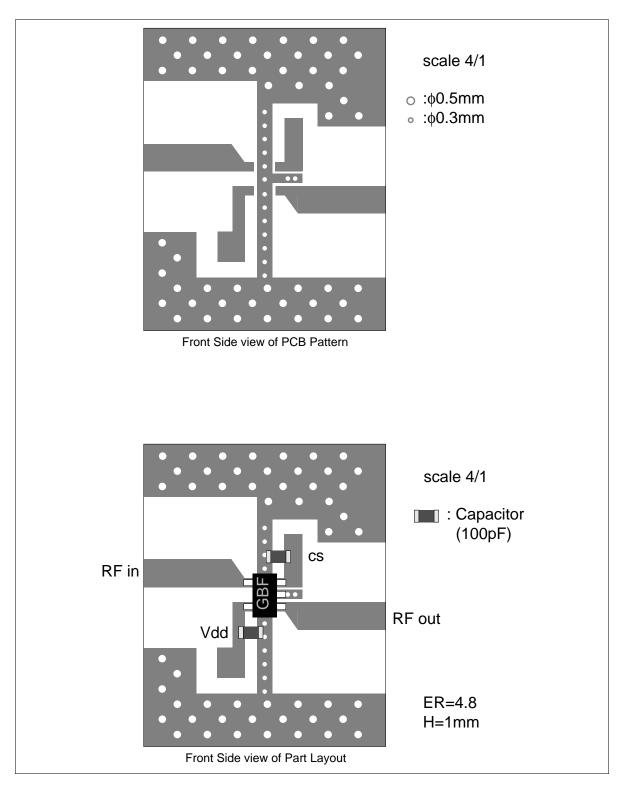
## **Block Diagram**



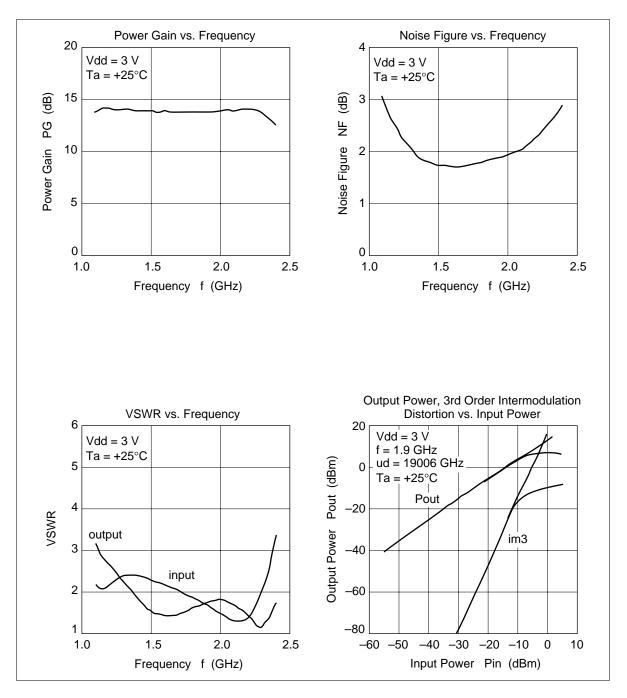
#### **Pin Arrangement**

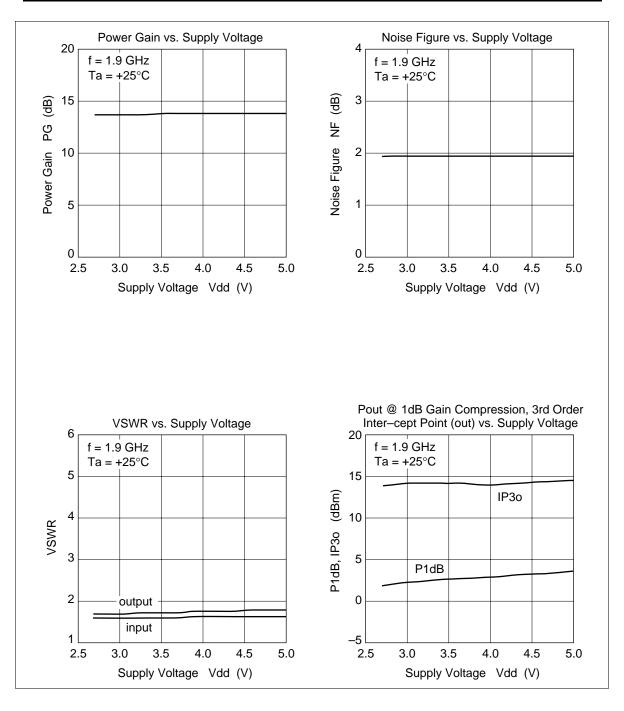


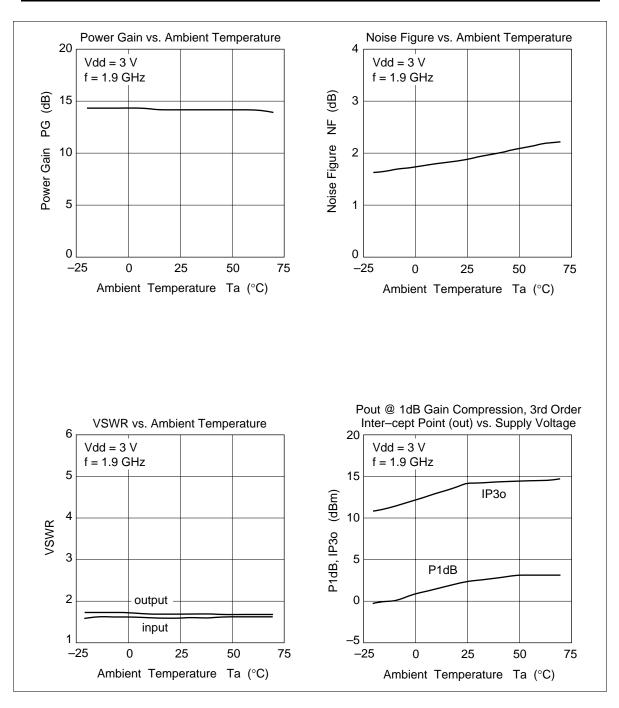
#### **Pattern Layout**

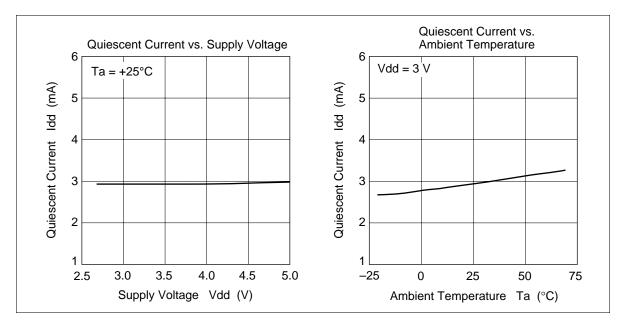


#### **Main Characteristics**



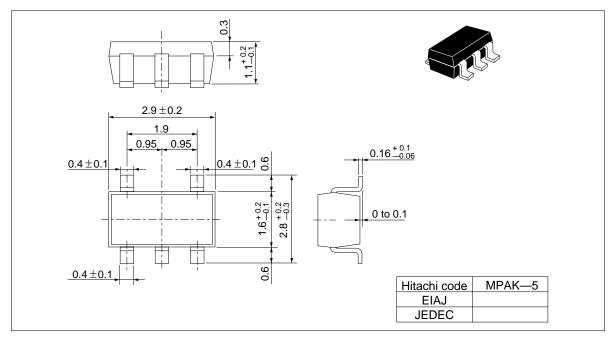






## **Package Dimentions**

Unit: mm



#### Cautions

- Hitachi neither warrants nor grants licenses of any rights of Hitachi's or any third party's patent, copyright, trademark, or other intellectual property rights for information contained in this document. Hitachi bears no responsibility for problems that may arise with third party's rights, including intellectual property rights, in connection with use of the information contained in this document.
- 2. Products and product specifications may be subject to change without notice. Confirm that you have received the latest product standards or specifications before final design, purchase or use.
- 3. Hitachi makes every attempt to ensure that its products are of high quality and reliability. However, contact Hitachi's sales office before using the product in an application that demands especially high quality and reliability or where its failure or malfunction may directly threaten human life or cause risk of bodily injury, such as aerospace, aeronautics, nuclear power, combustion control, transportation, traffic, safety equipment or medical equipment for life support.
- 4. Design your application so that the product is used within the ranges guaranteed by Hitachi particularly for maximum rating, operating supply voltage range, heat radiation characteristics, installation conditions and other characteristics. Hitachi bears no responsibility for failure or damage when used beyond the guaranteed ranges. Even within the guaranteed ranges, consider normally foreseeable failure rates or failure modes in semiconductor devices and employ systemic measures such as fail-safes, so that the equipment incorporating Hitachi product does not cause bodily injury, fire or other consequential damage due to operation of the Hitachi product.
- 5. This product is not designed to be radiation resistant.
- 6. No one is permitted to reproduce or duplicate, in any form, the whole or part of this document without written approval from Hitachi.
- 7. Contact Hitachi's sales office for any questions regarding this document or Hitachi semiconductor products.
- 1. This product must not be placed in the mouth, as it contains toxic substances that may cause poisoning. If by chance the product is placed in the mouth, take emergency action such as inducing vomiting, then consult a physician without delay.
- 2. Disposal of this product must be handled, separately from other general refuse, by a specialist processing contractor in the same way as dangerous items.

## HITACHI Hitachi, Ltd.

Semiconductor & Integrated Circuits. Nippon Bldg., 2-6-2, Ohte-machi, Chiyoda-ku, Tokyo 100-0004, Japan Tel: Tokyo (03) 3270-2111 Fax: (03) 3270-5109

URL	NorthAmerica	: http:semiconductor.hitachi.com/
	Europe	: http://www.hitachi-eu.com/hel/ecg
	Asia (Singapore)	: http://www.has.hitachi.com.sg/grp3/sicd/index.htm
	Asia (Taiwan)	: http://www.hitachi.com.tw/E/Product/SICD_Frame.htm
	Asia (HongKóng)	: http://www.hitachi.com.hk/eng/bo/grp3/index.htm
	Japan y	: http://www.hitachi.co.jp/Sicd/index.htm

#### For further information write to: Hitachi Semiconductor Hitachi Europe GmbH

Hitachi Semiconductor (America) Inc. 179 East Tasman Drive, San Jose,CA 95134 Tel: <1> (408) 433-1990 Fax: <1>(408) 433-0223

Electronic components Group Dornacher Stra§e 3 D-85622 Feldkirchen, Munich Germany Tel: <49> (89) 9 9180-0 Fax: <49> (89) 9 29 30 00 Hitachi Europe Ltd. Electronic Components Group. Whitebrook Park Lower Cookham Road Maidenhead Berkshire SL6 8YA, United Kingdom Tel: <44> (1628) 585000 Fax: <44> (1628) 778322 Hitachi Asia Pte. Ltd. 16 Collyer Quay #20-00 Hitachi Tower Singapore 049318 Tel: 535-2100 Fax: 535-1533

Hitachi Asia Ltd. Taipei Branch Office 3F, Hung Kuo Building. No.167, Tun-Hwa North Road, Taipei (105) Tel: <886> (2) 2718-3666 Fax: <886> (2) 2718-8180

Hitachi Asia (Hong Kong) Ltd. Group III (Electronic Components) 7/F., North Tower, World Finance Centre, Harbour City, Canton Road, Tsim Sha Tsui, Kowloon, Hong Kong Tel: <852> (2) 735 9218 Faa: <852> (2) 730 0281 Telex: 40815 HITEC HX

Copyright ' Hitachi, Ltd., 1999. All rights reserved. Printed in Japan.