


UL-94V-0

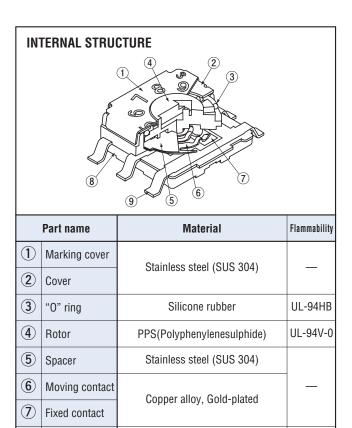
ROTARY CODED SWITCHES (SMD)

SA-7000



IFEATURES

- RoHS compliant
- Low profile of 3.0 mm
- Wide variety (top or side setting, 10 or 16 positions, J-hook, gull wing or through hole pins) to choose from
- Easy to recognize
- Low-profile side setting type with support terminals is available



PART NUMBER DESIGNATION

(8)

9

Housing

Terminal pin

Series name

Shape of rotor

- 0: Without knob (Minus slot)
- 1: With knob
- 2: Without knob (Cross slot)

Code format

- 1:10 positions, real code
- 3:10 positions, complementary code
- 5: 16 positions, real code
- 7:16 positions, complementary code

Shape of terminal

- A: J-hook
- C: Through hole pins
- (Only gull wing availabe for Low-profile side setting type)

PPS(Polyphenylenesulphide)

Copper alloy, Gold-plated

Form of packaging

- T : Taping (Reel) Blank : Bulk in plastic bag
- (Only taping availabe for Low-profile side setting type)

Setting position

- 0 : Top setting
- 1: Side setting
- 2 : Low-profile side setting & forward support terminal type 3 : Low-profile side setting & sideling support terminal type

% Please refer to the LIST OF PART NUMBERS when placing orders.



LIST OF PART NUMBERS

Setting position	Shape of	Shape of	Form of packaging	Binary co	ded decimal	Binary code	Pieces in	
	rotor	terminal	roriii di packayiliy	Real code	Complementary code	Real code	Complementary code	package
		J-hook	Taping	SA-7010TA	SA-7030TA	SA-7050TA	SA-7070TA	500 pcs./reel
		A	Plastic bag	SA-7010A	SA-7030A	SA-7050A	SA-7070A	50 pcs./pack
	Minus slot	Gull wing	Taping	SA-7010TB	SA-7030TB	SA-7050TB	SA-7070TB	500 pcs./reel
	WIIIIUS SIUL	В	Plastic bag	SA-7010B	SA-7030B	SA-7050B	SA-7070B	50 pcs./pack
		Through hole pins	Taping					
		C	Plastic bag	SA-7010C	SA-7030C	SA-7050C	SA-7070C	50 pcs./pack
		J-hook	Taping	SA-7110TA	SA-7130TA	SA-7150TA	SA-7170TA	500 pcs./reel
		A	Plastic bag	SA-7110A	SA-7130A	SA-7150A	SA-7170A	50 pcs./pack
Top setting	With knob	Gull wing	Taping	SA-7110TB	SA-7130TB	SA-7150TB	SA-7170TB	500 pcs./ree
Top Setting	WILLI KITOD	В	Plastic bag	SA-7110B	SA-7130B	SA-7150B	SA-7170B	50 pcs./pack
		Through hole pins	Taping					
		C	Plastic bag	SA-7110C	SA-7130C	SA-7150C	SA-7170C	50 pcs./pack
		J-hook	Taping	SA-7210TA	SA-7230TA	SA-7250TA	SA-7270TA	500 pcs./ree
		A	Plastic bag	SA-7210A	SA-7230A	SA-7250A	SA-7270A	50 pcs./pack
	Cross slot	Gull wing	Taping	SA-7210TB	SA-7230TB	SA-7250TB	SA-7270TB	500 pcs./ree
	Cross slot	В	Plastic bag	SA-7210B	SA-7230B	SA-7250B	SA-7270B	50 pcs./pacl
		Through hole pins	Taping					
		C	Plastic bag	SA-7210C	SA-7230C	SA-7250C	SA-7270C	50 pcs./pack
	Minus slot	J-hook	Taping	SA-7011TA	SA-7031TA	SA-7051TA	SA-7071TA	500 pcs./ree
		A	Plastic bag	SA-7011A	SA-7031A	SA-7051A	SA-7071A	50 pcs./pack
		Gull wing	Taping	SA-7011TB	SA-7031TB	SA-7051TB	SA-7071TB	500 pcs./ree
		B B	Plastic bag	SA-7011B	SA-7031B	SA-7051B	SA-7071B	50 pcs./pack
		Through hole pins	Taping		0.1.100.12			
		C	Plastic bag	SA-7011C	SA-7031C	SA-7051C	SA-7071C	50 pcs./pack
	With knob	Lhook	Taping	SA-7111TA	SA-7131TA	SA-7151TA	SA-7171TA	500 pcs./ree
		J-hook A	Plastic bag	SA-7111A	SA-7131A	SA-7151A	SA-7171A	50 pcs./pack
			Taping	SA-7111TB	SA-7131TB	SA-7151TB	SA-7171TB	500 pcs./ree
Side setting		Gull wing B	Plastic bag	SA-7111B	SA-7131B	SA-71511B	SA-7171B	50 pcs./pack
		Through hole pins	Taping	ONTTITIE	OTTTOTE	0// 1/1015	OKTITIE	00 pos./puol
			Plastic bag	SA-7111C	SA-7131C	SA-7151C	SA-7171C	50 pcs./pack
			Taping	SA-7211TA	SA-7231TA	SA-7251TA	SA-7271TA	500 pcs./ree
		J-hook A	Plastic bag	SA-72111A	SA-7231A	SA-72511A SA-7251A	SA-72711A	50 pcs./pack
	Cross slot	Gull wing	Taping	SA-7211TB	SA-7231TB	SA-7251TB	SA-7271TB	500 pcs./ree
		B Guil Willy	Plastic bag	SA-72111B	SA-7231B	SA-72511B SA-7251B	SA-72711B	50 pcs./pack
			Taping	0A-72110	0A-7201B	0A-7231B	JA-1211B	30 pcs./pack
		Through hole pins C	Plastic bag	SA-7211C	SA-7231C	SA-7251C	SA-7271C	50 pcs./pack
		0	riasiic bay	3A-72110	3A-72310	3A-72310	3A-12110	50 pcs./pacr
Low-profile side setting & forward support terminal type	Minus slot			SA-7012TB	SA-7032TB	SA-7052TB	SA-7072TB	500 pcs./ree
	With knob			SA-7112TB	SA-7132TB	SA-7152TB	SA-7172TB	500 pcs./ree
	Cross slot	Gull wing	Taning	SA-7212TB	SA-7232TB	SA-7252TB	SA-7272TB	500 pcs./ree
Low-profile side setting & sideling support terminal type	Minus slot	В	Taping	SA-7013TB	SA-7033TB	SA-7053TB	SA-7073TB	500 pcs./ree
	With knob			SA-7113TB	SA-7133TB	SA-7153TB	SA-7173TB	500 pcs./ree
	Cross slot			SA-7213TB	SA-7233TB	SA-7253TB	SA-7273TB	500 pcs./ree

 $^{{\}ensuremath{\rightarrow}}$: Not manufactured

Werify the above part numbers when placing orders. Taping version can be supplied only in reel unit.



INSTANDARD SPECIFICATIONS

Circuit type	BCD (Real code, complementary code) BCH (Real code, complementary code)					
Operating temperature range	−40 ~ 85 °C					
Storage temperature range	-40 ~ 03 ° 0					
Sealing	Non Washable					
	Approx. 0.32 g (Top setting type without knob)					
	Approx. 0.34 g (Top setting type with knob)					
Net weight	Approx. 0.69 g (Side setting type without knob)					
I wer weight	Approx. 0.71 g (Side setting type with knob)					
	Approx. 0.42 g (Low-profile side setting type without knob					
	Approx. 0.44 g (Low-profile side setting type with knob)					

MECHANICAL CHARACTERISTICS

No. of positions	10, 16					
Adjustment torque	20 mN·m {204 gf·cm} maximum					
Stepping angle	36° (10 positions) 22.5° (16 positions)					
Solderability	245 ± 3 °C, 2 ~ 3 s					
Soldering heat	Reflow: 255 °C (Peak temperature) (Please refer to the profile below)					
	Manual soldering: 350 ± 10 °C, 3 ~ 4 s					
Shear (adhesion)	5 N {0.51 kgf} 10 s					
Substrate bending	Width 90 mm, bend 3 mm, 5 s, 1 time					
Pull-off strength	5 N {0.51 kgf} 10s					
Stop strength (With knob only)	5 N {0.51 kgf} 10s					

{ }: Reference only

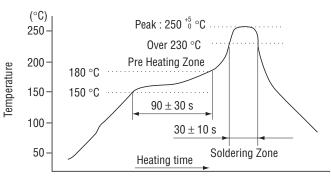
ELECTRICAL CHARACTERISTICS

Contact rating Non-switching Switching Minimum	DC50 V 100 mA DC5 V 100 mA DC20 mV 1 μA
Contact resistance	100 mΩ maximum
Insulation resistance	100 MΩ (DC100 V) minimum
Dielectric strength	AC250 V, 60 s

ENVIRONMENTAL CHARACTERISTICS

Vibration	Amplitude 1.5 mm or Acceleration 98 m/s², 10-500-10 Hz, 3 directions for 2 h each
Shock	490 m/s², 11 ms 6 directions for 3 times each
Load life	10000 steps minimum, DC5 V, 100 mA
Humidity (Steady state)	40 °C, Relative humidity 90 ~ 95 %, 240 h
High temperature exposure	85 °C, 96 h
Low temperature exposure	−40 °C, 96 h
Thermal shock	$-40 (0.5 \text{ h}) \sim 85 ^{\circ}\text{C} (0.5 \text{ h}), 5 \text{ cycles}$

⟨Reflow profile for soldering heat evaluation⟩



Reflow: two times maximum



CODE FORMAT

…Contact closed

No. of positions		16 positions																
No. or positions			10 positions															
Position			0	1	2	3	4	5	6	7	8	9	Α	В	С	D	Е	F
	Real code	8									•	•	•	•	•	•	•	•
		4					•	•		•					•	•	•	•
		2			•	•				•			•	•			•	•
Code		1		•		•		•		•		•		•		•		•
Code		8	•	•	•	•	•	•	•	•								
	Complemen-	4	•	•	•	•					•	•	•	•				
	tary code	2	•	•			•	•			•	•			•	•		
		1	•		•		•				•				•		•	

PRECOMMENDED P.C.B. PAD OUTLINE DIMENSIONS

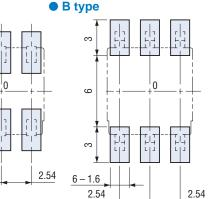
<Top setting>

က

<u>6 – 1.6</u>

2.54

A type

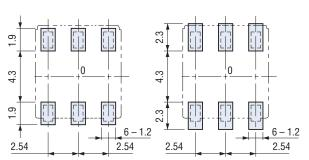


<Side setting>

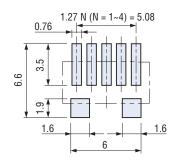
A type

B type

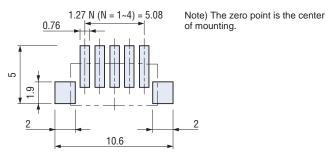
(Unit: mm)



<Low-profile side setting & forward support terminal type (B type)>

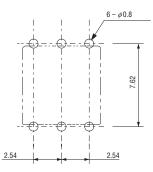


<Low-profile side setting & sideling support terminal type (B type)>

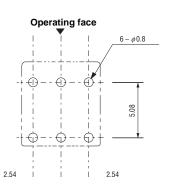


SIZE OF P.C.B. PROCESSING

<Top setting>
• C type



<Side setting>
• C type

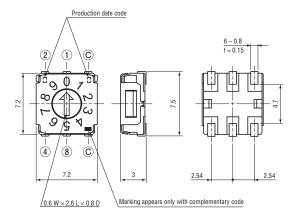


Specifications are subject to change without notice.

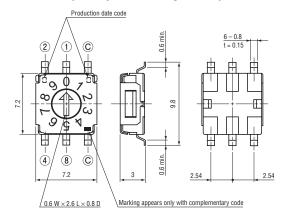


OUTLINE DIMESIONS

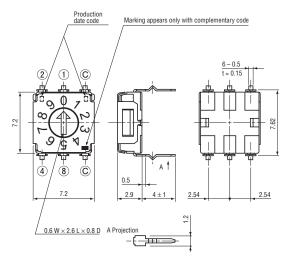
- <Top setting>
- SA-7010A (Real code)
- SA-7030A (Complementary code)



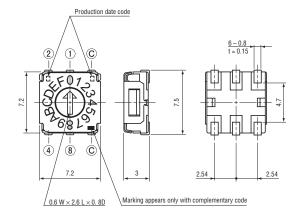
- SA-7010B (Real code)
- SA-7030B (Complementary code)



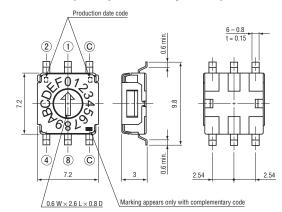
- SA-7010C (Real code)
- SA-7030C (Complementary code)



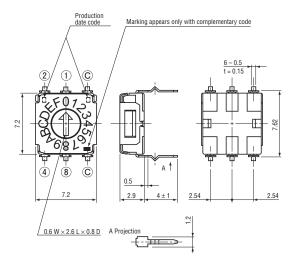
- SA-7050A (Real code)
- SA-7070A (Complementary code)



- SA-7050B (Real code)
- SA-7070B (Complementary code)



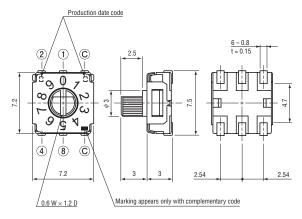
- SA-7050C (Real code)
- SA-7070C (Complementary code)



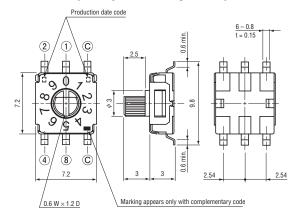


OUTLINE DIMESIONS

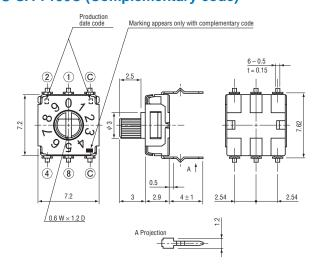
- <Top setting>
- SA-7110A (Real code)
- SA-7130A (Complementary code)



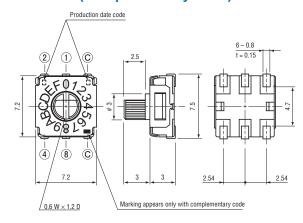
- SA-7110B (Real code)
- SA-7130B (Complementary code)



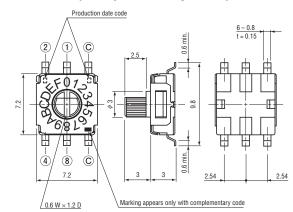
- SA-7110C (Real code)
- SA-7130C (Complementary code)



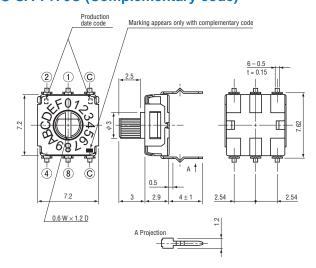
- SA-7150A (Real code)
- SA-7170A (Complementary code)



- SA-7150B (Real code)
- SA-7170B (Complementary code)



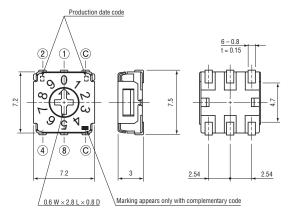
- SA-7150C (Real code)
- SA-7170C (Complementary code)



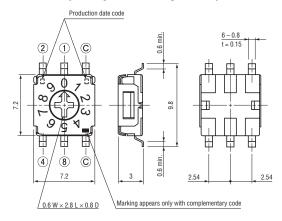


OUTLINE DIMESIONS

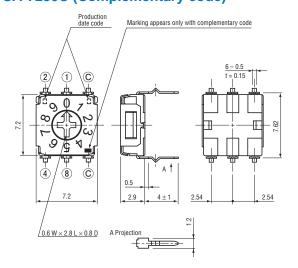
- <Top setting>
- SA-7210A (Real code)
- SA-7230A (Complementary code)



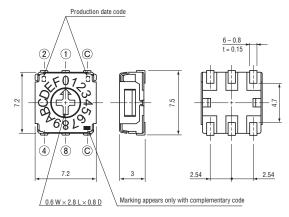
- SA-7210B (Real code)
- SA-7230B (Complementary code)



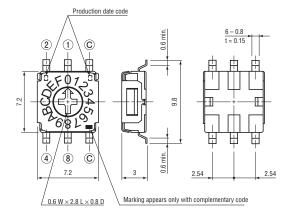
- SA-7210C (Real code)
- SA-7230C (Complementary code)



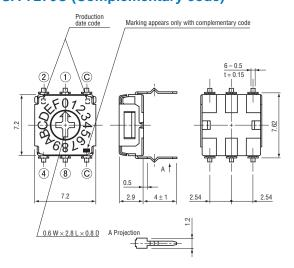
- SA-7250A (Real code)
- SA-7270A (Complementary code)



- SA-7250B (Real code)
- SA-7270B (Complementary code)



- SA-7250C (Real code)
- SA-7270C (Complementary code)

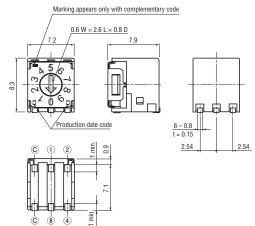




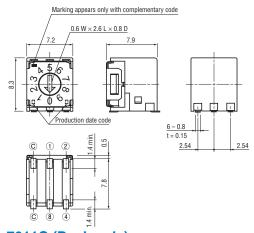
OUTLINE DIMESIONS

<Side setting>

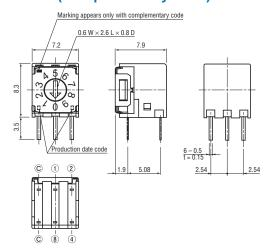
- SA-7011A (Real code)
- SA-7031A (Complementary code)



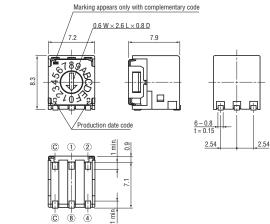
- SA-7011B (Real code)
- SA-7031B (Complementary code)



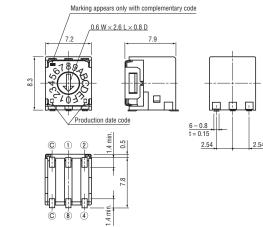
- SA-7011C (Real code)
- SA-7031C (Complementary code)



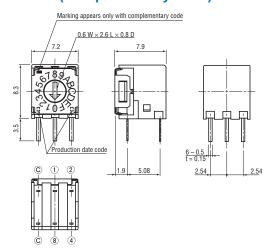
- SA-7051A (Real code)
- SA-7071A (Complementary code)



- SA-7051B (Real code)
- SA-7071B (Complementary code)



- SA-7051C (Real code)
- SA-7071C (Complementary code)

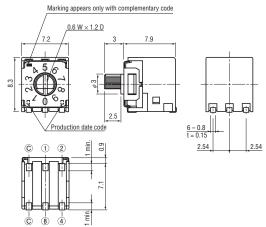




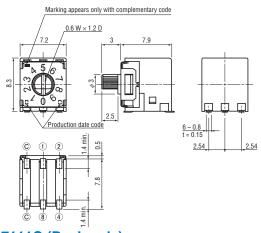
OUTLINE DIMESIONS

<Side setting>

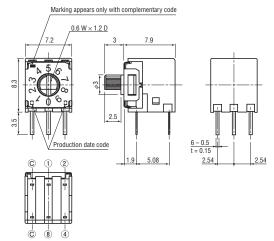
- SA-7111A (Real code)
- SA-7131A (Complementary code)



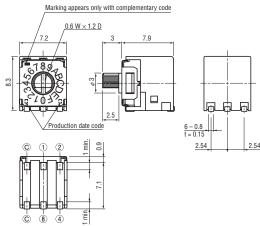
- SA-7111B (Real code)
- SA-7131B (Complementary code)



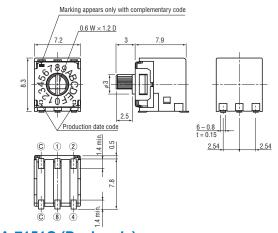
- SA-7111C (Real code)
- SA-7131C (Complementary code)



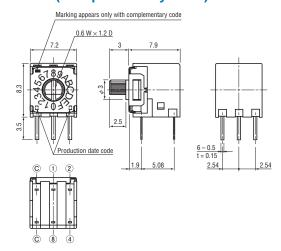
- SA-7151A (Real code)
- SA-7171A (Complementary code)



- SA-7151B (Real code)
- SA-7171B (Complementary code)



- SA-7151C (Real code)
- SA-7171C (Complementary code)

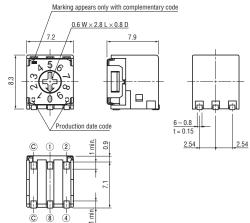




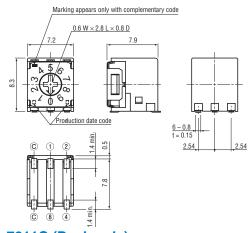
OUTLINE DIMESIONS

<Side setting>

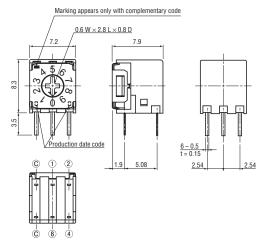
- SA-7211A (Real code)
- SA-7231A (Complementary code)



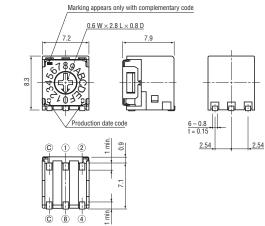
- SA-7211B (Real code)
- SA-7231B (Complementary code)



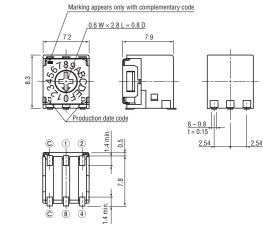
- SA-7211C (Real code)
- SA-7231C (Complementary code)



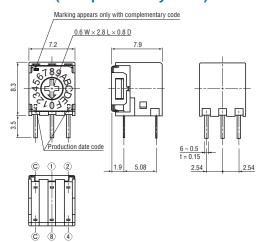
- SA-7251A (Real code)
- SA-7271A (Complementary code)



- SA-7251B (Real code)
- SA-7271B (Complementary code)



- SA-7251C (Real code)
- SA-7271C (Complementary code)





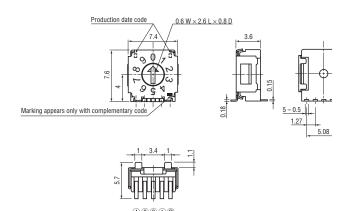
OUTLINE DIMESIONS

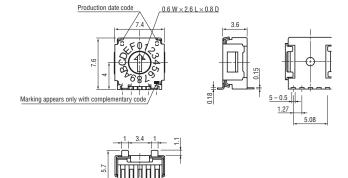
Unless otherwise specified, tolerance: \pm 0.3 (Unit: mm)

<Low-profile side setting & forward support terminal type>

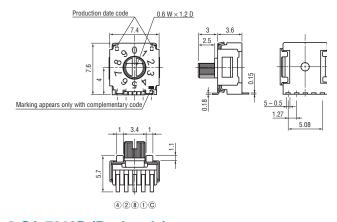
- SA-7012B (Real code)
- SA-7032B (Complementary code)

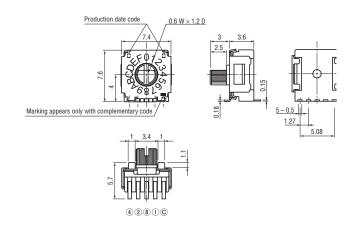
- SA-7052B (Real code)
- SA-7072B (Complementary code)





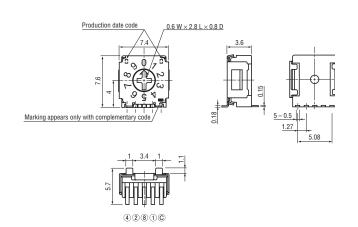
- SA-7112B (Real code)
- SA-7132B (Complementary code)
- SA-7152B (Real code)
- SA-7172B (Complementary code)

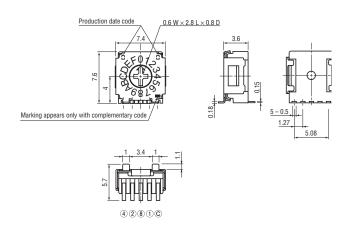




- SA-7212B (Real code)
- SA-7232B (Complementary code)

SA-7252B (Real code)SA-7272B (Complementary code)

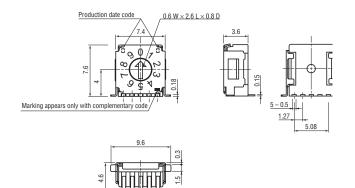




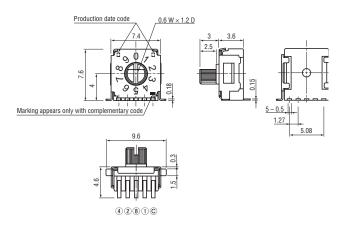


<Low-profile side setting & sideling support terminal type>

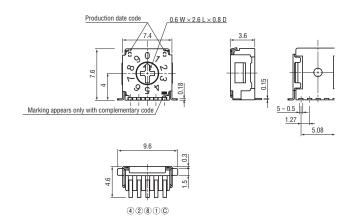
- SA-7013B (Real code)
- SA-7033B (Complementary code)



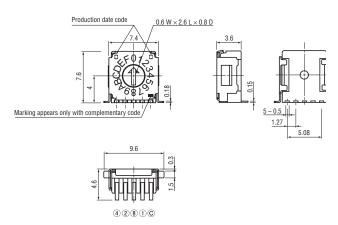
- SA-7113B (Real code)
- SA-7133B (Complementary code)



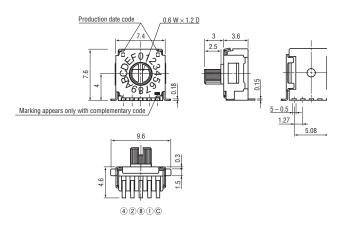
- SA-7213B (Real code)
- SA-7233B (Complementary code)



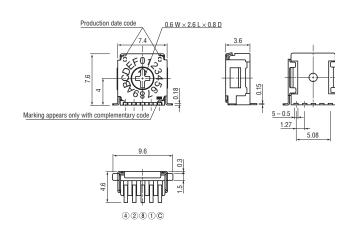
- SA-7053B (Real code)
- SA-7073B (Complementary code)



- SA-7153B (Real code)
- SA-7173B (Complementary code)



- SA-7253B (Real code)
- SA-7273B (Complementary code)





PACKAGING SPECIFICATIONS

<Taping packaging specifications>

- Taping version is packaged in 500 pcs. per reel.
 Orders will be accepted for units of 500 pcs., i.e., 500, 1000, 1500, pcs., etc.
- Taping version is boxed with one reel (500 pcs.).

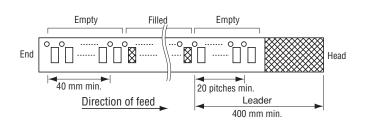
Maximum number of consecutive missing pieces=2 Leader length and reel dimension are shown in the diagrams below:

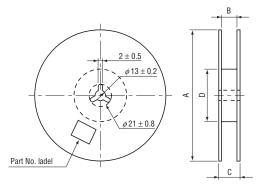
Embossed tape dimensions

Reel dimensions

(Unit: mm)

(Conforms to JIS C 0806-3) (In accordance with EIAJ ET-7200A)





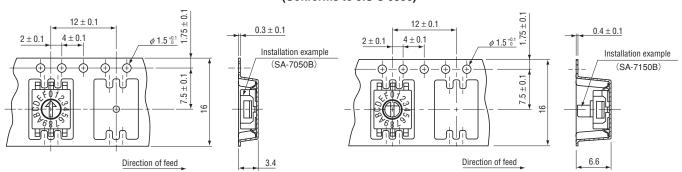
Part number	Α	В	С	D
SA-70□0 • SA-72□0TA/TB	φ 254 ± 2	17.4 ± 1	21.4 ± 1	ϕ 50 min.
SA-71□0TA/TB	φ 330 ± 2	17.4 ± 1	21.4 ± 1	
SA-70□1 • SA-72□1TA/TB	φ 330 ± 2	17.4 ± 1	21.4 ± 1	φ 80 ± 1
SA-71□1TA/TB	φ 330 ± 2	17.4 ± 1	21.4 ± 1	φουτι
SA-7□□2 • SA-7□□3 TB	φ 330 ± 2	25.4 ± 1	29.4 ± 1	

- SA-70□0T□
- SA-72□0T□

<Top setting without knob>

● SA-71□0T□ <Top setting with knob> (Unit: mm)

(Conforms to JIS C 0806)



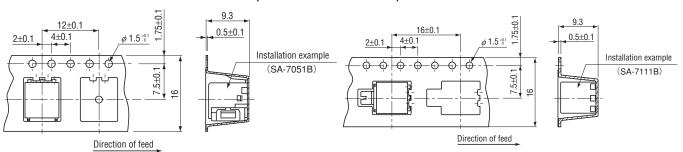


- SA-70□1T□
- SA-72□1T□

● SA-71□1T□ <Side setting with knob> (Unit: mm)

<Side setting without knob>

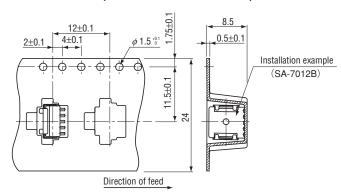
(Conforms to JIS C 0806-3)



- SA-7□□2TB
- SA-7□□3TB

<Low-profile side setting>

(JConforms to JIS C 0806-3)



<Bulk pack specifications>

- The smallest unit of bulk pack in a plastic bag is 10 pcs. per pack. Orders will be accepted for unit of minimum 10 pcs., i.e., 10, 20, 30 pcs., etc.
- Boxing of bulk pack in a plastic bag is performed with 50 pcs. (Top setting type is 200 pcs., side setting type is 100 pcs.) per box.