

Super Barrier Rectifier ™

Using state-of-the-art SBR IC process technology, the following features are made possible in a single device:

Major ratings and characteristics

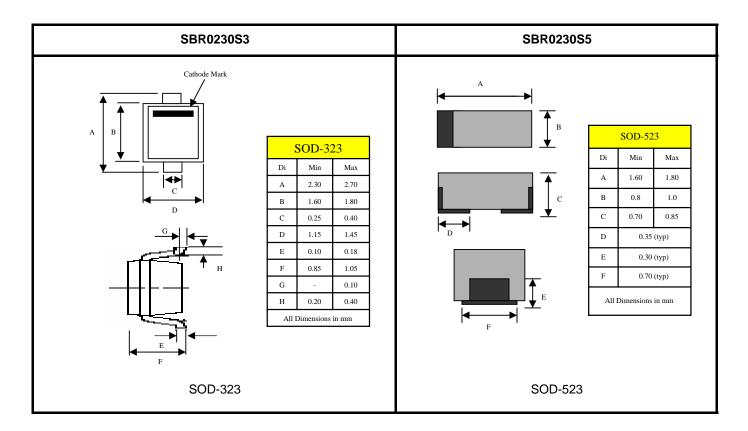
Characteristics	Values	Units
I _{F(AV)} Rectangular Waveform	0.2	Α
V_{RRM}	30	V
V _F @0.2A, T _J =75°C	0.44	V, typ
T _J (operating/storage)	-65 to 125	°C

ELECTRICAL:

- * Low Forward Voltage Drop
- * Low Reverse Leakage
- * Reliable High Temperature Operation
- * Super Barrier Design
- * Softest, fast switching capability
- * 125°C Operating Junction Temperature

MECHANICAL:

* Molded Plastic SOD-323, SOD-523 packages



Maximum Ratings and Electrical Characteristics (at 25°C unless otherwise specified)					
	SYMBOL			UNITS	
DC Blocking Voltage Working Peak Reverse Voltage Peak Repetitive Reverse Voltage	V _{RM} V _{RWM} V _{RRM}	30		Volts	
Average Rectified Forward Current (Rated V _R - 20Khz Square Wave) - 50% duty cycle	Io	0.2		Amps	
Peak Forward Surge Current - 1/2 60hz	I _{FSM}	2		Amps	
Instantaneous Forward Voltage $I_F = 200 \text{mA}$; $T_J = 25^{\circ}\text{C}$ $I_F = 200 \text{mA}$; $T_J = 75^{\circ}\text{C}$	V _F	Тур 	Max 0.50 0.48	Volts	
Maximum Reverse Current at Rated V_{RM} $T_J = 25^{\circ}C$ $T_J = 75^{\circ}C$	I _R *	Тур 	Max 50 500	uA uA	
Operating and Storage Junction Temperature	T _J	-65 to +125		°C	

NOTE: Dice are available for customer applications.

 $^{^{\}star}$ Pulse width < 300 uS, Duty cycle < 2%



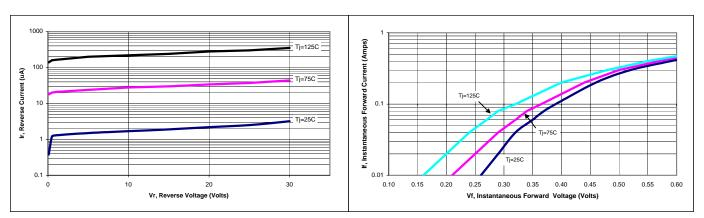


Figure 1: Typical Reverse Current

Figure 2: Typical Forward Voltage

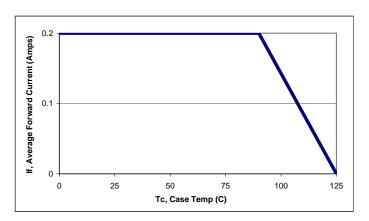


Figure 3: Current Derating, Case

APD SEMICONDUCTOR reserves the right to make changes without further notice to any products herein. APD SEMICONDUCTOR makes no warranty, representation or guarantee regarding the suitability of its products for any particular purpose, nor does APD SEMICONDUCTOR assume any liability arising out of the application or use of any product or circuit, and specificalions can and do vary in different applications and actual performance may vary over time. All operating parameters, including "Typical" must be validated for each customer application by customer's technical experts. APD SEMICONDUCTOR products are not designed, intended, or authorized for use as components in systems intended for surgical implant into the body, or other applications intended to support or sustain life, or for any other application in which the failure of the APD SEMICONDUCTOR product could create a situation where personal injury or death may occur. Should Buyer purchase or use APD SEMICONDUCTOR products are not designed, indementally and hold APD SEMICONDUCTOR and its officers, employees, subsidiaries, affiliates, and distributors harmless against all claims, costs, damages, and expenses, and reasonable attorney fees arising out of, directly or indirectly, any claim of personal injury or death associated with such unintended or unauthorized use, even if such claim alleges that APD SEMICONDUCTOR was negligent regarding the design or manufacture of the part.

▲APD Semiconductor, Inc.

1 Lagoon Drive, Suite 410, Redwood City, CA 94065, USA Ph: 650 508 8896 FAX: 650 508 8865 Homepage: www.apdsemi.com email: info@apdsemi.com