HVB387BWK

Variable Capacitance Diode for VCO

HITACHI

ADE-208-1174A (Z) Rev. 1 Apr. 2001

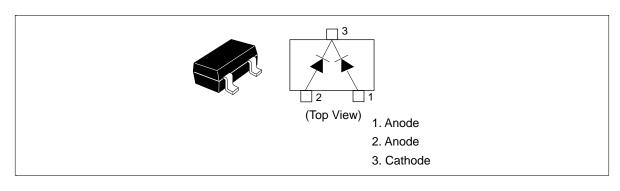
Features

- Low capacitance and to be usable at GHz.
- High capacitance ratio. (n = 1.8 min)
- Low series resistance. $(r_s = 1.2 \Omega \text{ max})$
- CMPAK package is suitable for high density surface mounting and high speed assembly.

Ordering Information

Type No.	Laser Mark	Package Code
HVB387BWK	V5	CMPAK

Pin Arrangement





HVB387BWK

Absolute Maximum Ratings (Ta = 25°C)

Item	Symbol	Value	Unit	
Reverse voltage	V_R	15	V	
Junction temperature	Tj	125	°C	
Storage temperature	Tstg	-55 to +125	°C	

Electrical Characteristics (Ta = 25°C)

Item	Symbol	Min	Тур	Max	Unit	Test Condition
Reverse current	I _{R1}	_	_	10	nA	V _R = 15 V
	I _{R2}	_	_	100		V _R = 15 V, Ta = 60°C
Capacitance	C ₁	4.50	_	5.00	pF	V _R = 1 V, f = 1 MHz
	C ₃	1.85	_	2.80		V _R = 3 V, f = 1 MHz
Capacitance ratio	n	1.8	_	2.6	_	C ₁ / C ₃
Series resistance	r _s	_	_	1.2	Ω	V _R = 1 V, f = 470 MHz

Main Characteristic

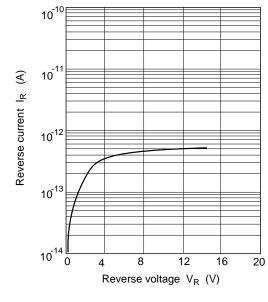


Fig.1 Reverse current vs. Reverse voltage

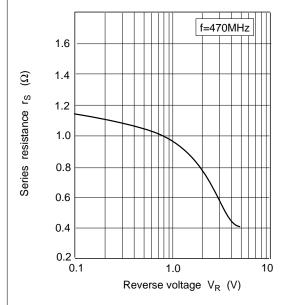


Fig.3 Series resistance vs. Reverse voltage

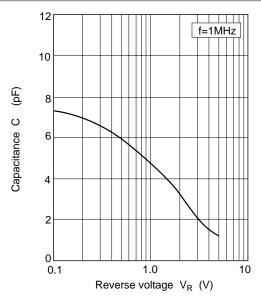


Fig.2 Capacitance vs. Reverse voltage

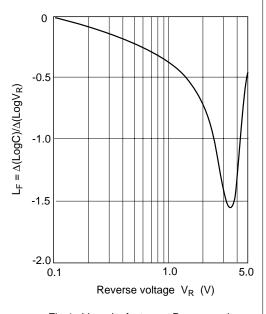
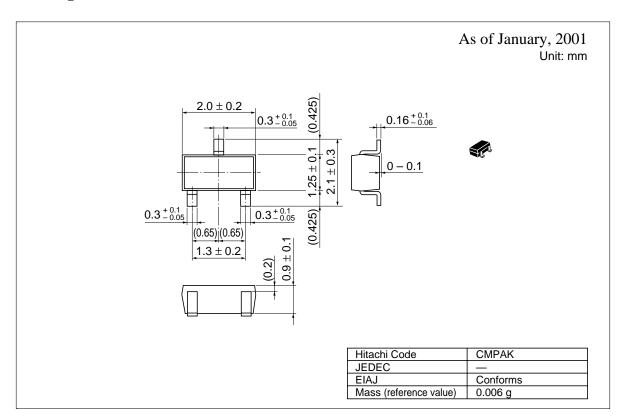


Fig.4 Linearity factor vs. Reverse voltage

HVB387BWK

Package Dimensions



Cautions

- 1. Hitachi neither warrants nor grants licenses of any rights of Hitachi's or any third party's patent, copyright, trademark, or other intellectual property rights for information contained in this document. Hitachi bears no responsibility for problems that may arise with third party's rights, including intellectual property rights, in connection with use of the information contained in this document.
- 2. Products and product specifications may be subject to change without notice. Confirm that you have received the latest product standards or specifications before final design, purchase or use.
- 3. Hitachi makes every attempt to ensure that its products are of high quality and reliability. However, contact Hitachi's sales office before using the product in an application that demands especially high quality and reliability or where its failure or malfunction may directly threaten human life or cause risk of bodily injury, such as aerospace, aeronautics, nuclear power, combustion control, transportation, traffic, safety equipment or medical equipment for life support.
- 4. Design your application so that the product is used within the ranges guaranteed by Hitachi particularly for maximum rating, operating supply voltage range, heat radiation characteristics, installation conditions and other characteristics. Hitachi bears no responsibility for failure or damage when used beyond the guaranteed ranges. Even within the guaranteed ranges, consider normally foreseeable failure rates or failure modes in semiconductor devices and employ systemic measures such as failsafes, so that the equipment incorporating Hitachi product does not cause bodily injury, fire or other consequential damage due to operation of the Hitachi product.
- 5. This product is not designed to be radiation resistant.
- 6. No one is permitted to reproduce or duplicate, in any form, the whole or part of this document without written approval from Hitachi.
- 7. Contact Hitachi's sales office for any questions regarding this document or Hitachi semiconductor products.

1ITACH

Hitachi, Ltd.

Semiconductor & Integrated Circuits Nippon Bldg., 2-6-2, Ohte-machi, Chiyoda-ku, Tokyo 100-0004, Japan Tel: (03) 3270-2111 Fax: (03) 3270-5109

NorthAmerica http://semiconductor.hitachi.com/ Europe http://www.hitachi-eu.com/hel/ecg Asia http://sicapac.hitachi-asia.com : http://www.hitachi.co.jp/Sicd/indx.htm

For further information write to:

Hitachi Semiconductor (America) Inc. 179 East Tasman Drive San Jose, CA 95134 Tel: <1> (408) 433-1990 Maidenhead

Hitachi Europe Ltd. Electronic Components Group Whitebrook Park Lower Cookham Road Fax: <1>(408) 433-0223 Berkshire SL6 8YA, United Kingdom Fax: <65>-538-6933/538-3877 Tel: <44> (1628) 585000

> Hitachi Europe GmbH Electronic Components Group Dornacher Straße 3 D-85622 Feldkirchen, Munich Germany

Fax: <44> (1628) 585200

Tel: <49> (89) 9 9180-0 Fax: <49> (89) 9 29 30 00 Hitachi Asia Ltd. Hitachi Tower 16 Collyer Quay #20-00 Singapore 049318 Tel: <65>-538-6533/538-8577

URL: http://www.hitachi.com.sg Hitachi Asia Ltd.

(Taipei Branch Office) 4/F. No. 167. Tun Hwa North Road Hung-Kuo Building Taipei (105), Taiwan

Tel: <886>-(2)-2718-3666 Fax: <886>-(2)-2718-8180 Telex: 23222 HAS-TP URL: http://www.hitachi.com.tw Hitachi Asia (Hong Kong) Ltd. Group III (Electronic Components) 7/F., North Tower World Finance Centre, Harbour City, Canton Road Tsim Sha Tsui, Kowloon Hong Kong

Tel: <852>-(2)-735-9218 Fax: <852>-(2)-730-0281

URL: http://semiconductor.hitachi.com.hk

Copyright © Hitachi, Ltd., 2001, All rights reserved. Printed in Japan.

Colophon 4.0