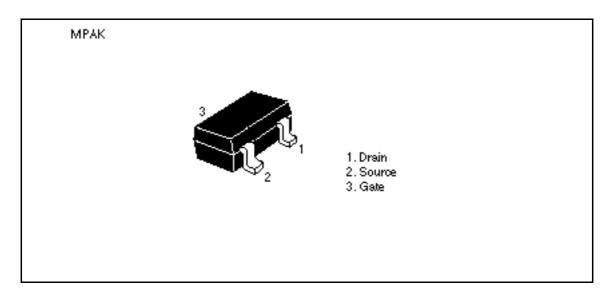
Silicon N-Channel Junction FET

HITACHI

Application

Video frequency low noise amplifier

Outline





Absolute Maximum Ratings ($Ta = 25^{\circ}C$)

Item	Symbol	Ratings	Unit	
Drain to source voltage	V_{DSX}^{*1}	12	V	
Gate to source voltage	$V_{\sf GSS}$	– 15	V	
Drain current	I _D	40	mA	
Gate current	I _G	±1	mA	
Channel power dissipation	Pch	150	mW	
Channel temperature	Tch	150	°C	
Storage temperature	Tstg	-55 to +150	°C	

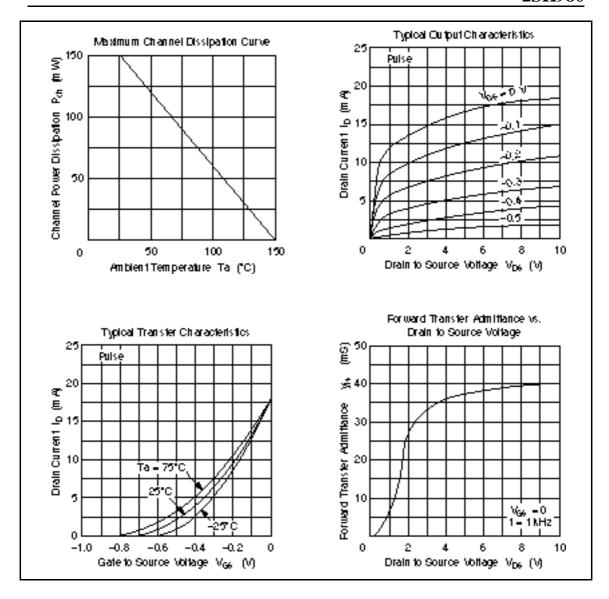
Note: 1. at $V_{GS} = -3 \text{ V}$

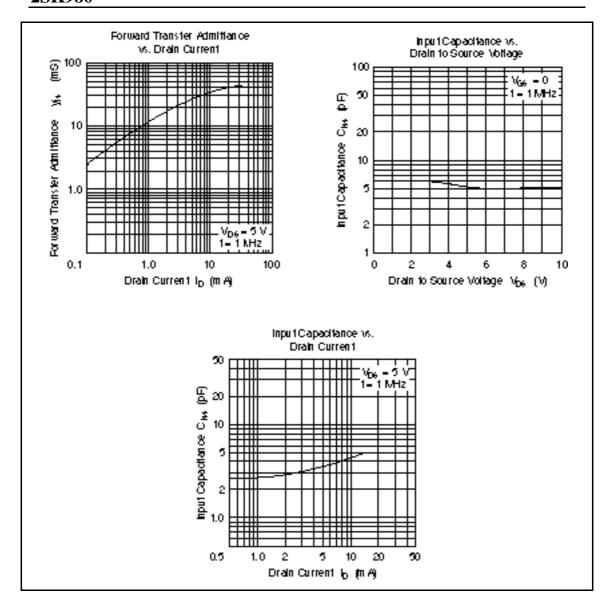
Electrical Characteristics ($Ta = 25^{\circ}C$)

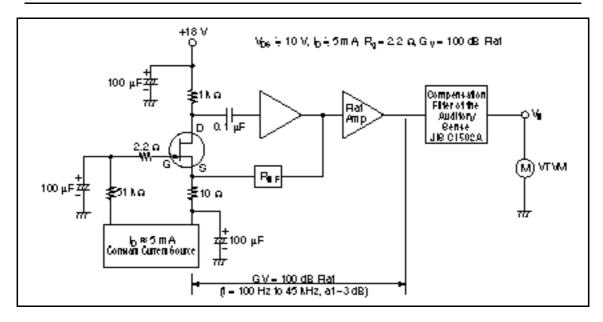
Item	Symbol	Min	Тур	Max	Unit	Test conditions
Drain to source cutoff current	I _{DSX}	_	_	-100	μΑ	$V_{DS} = 12 \text{ V}, V_{GS} = -3 \text{ V}$
Gate cutoff current	I _{GSS}	_	_	-10	nA	$V_{GS} = -7 \text{ V}, V_{DS} = 0$
Gate to source breakdown voltage	$V_{(BR)GSS}$	–15	_	_	V	$I_{G} = -100 \ \mu A, \ V_{DS} = 0$
Drain current	l _{DSS} *1	8	_	32	mA	V_{DS} = 5 V, V_{GS} = 0, Pulse test
Gate to source cutoff voltage	$V_{GS(off)}$	-0.1	_	-2.5	V	$V_{DS} = 5 \text{ V}, I_{D} = 1 \mu A$
Forward transfer admittance	y _{fs}	28	33	_	mS	$V_{DS} = 5 \text{ V}, I_{D} = 8 \text{ mA},$ f = 1 kHz
Input capacitance	Ciss	_	4	5	pF	$V_{DS} = 5 \text{ V}, I_{D} = 8 \text{ mA},$ f = 1 MHz
Output noise voltage	V_N	_	_	20	mV	See Test Circuit

Note: 1. The 2SK980 is grouped by I_{DSS} as follows.

Grade	F	G
Mark	XAF	XAG
I _{DSS(mA)}	8 to 20	16 to 32







When using this document, keep the following in mind:

- 1. This document may, wholly or partially, be subject to change without notice.
- 2. All rights are reserved: No one is permitted to reproduce or duplicate, in any form, the whole or part of this document without Hitachi's permission.
- 3. Hitachi will not be held responsible for any damage to the user that may result from accidents or any other reasons during operation of the user's unit according to this document.
- 4. Circuitry and other examples described herein are meant merely to indicate the characteristics and performance of Hitachi's semiconductor products. Hitachi assumes no responsibility for any intellectual property claims or other problems that may result from applications based on the examples described herein.
- 5. No license is granted by implication or otherwise under any patents or other rights of any third party or Hitachi, Ltd.
- 6. MEDICAL APPLICATIONS: Hitachi's products are not authorized for use in MEDICAL APPLICATIONS without the written consent of the appropriate officer of Hitachi's sales company. Such use includes, but is not limited to, use in life support systems. Buyers of Hitachi's products are requested to notify the relevant Hitachi sales offices when planning to use the products in MEDICAL APPLICATIONS.

HITACHI

Hitachi, Ltd. Semiconductor & IC Div. Nippon Bidg., 2-5-2, Ohte-medii, Chiyode-ku, Tokyo 100, Jepan Tat Tokyo (03, 3270-2111 Fax (03, 3270-5109

For further in formellion write to: Historii Americe, Ltd. Semiconductor & IC Dw. 2000 Sierre Point Perkwey Briebene, CA. 94005-4835 U.S.A.

Tet +15-589-8300 Fex +15-583-4207 Hitechi Burope GmbH
Bedronic Componente Group
Continentel Burope
Dornecher Streife 3
D-85622 Feldkirchen
München
Tet 089-9 94 80-0
Fex: 089-9 29 30 00

Hischi Burope Ltd.
Bedronic Components Dv.
Northern Burope Hesidquerters
Whitebrook Ferk
Lower Cook ham Road
Maidenheed
Berkshire SL68YA
Urited Kingdom
Tet 0628-885000
Fex 0628-778222

Hitechi Aeie Pte, Ltd 45 Collyer Quey \$20-00 Hitechi Tower Snappore 0404 Tet 535-2400 Fex: 535-4533

Hitachi Asia (Hong Kong) Ltd. Unit 705, North Towar, World Finance Centre, Herbour City, Centon Road Taim She Taul, Kowloon Hong Kong Tet 27350218 Fax: 27306074