

ESD NOISE CLIPPING DIODES

NNCD5.6LH to NNCD6.8LH

LOW CAPACITANCE TYPE ELECTROSTATIC DISCHARGE NOISE CLIPPING DIODES (QUARTO TYPE: COMMON ANODE) 5-PIN SUPER SMALL MINI MOLD

This product series is a low capacitance type diode developed for ESD (Electrostatic Discharge) absorption. Based on the IEC1000-4-2 test on electromagnetic interference (EMI), the diode assures an endurance of no less than 8 kV, and capacitance is small with 10 pF between the terminal. This product series is the most suitable for the ESD absorption in the high-speed data communication bus such as USB.

With four elements mounted in the 5-pin super mini mold package, that product can cope with more high density assembling.

FEATURES

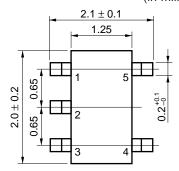
- · Based on the electrostatic discharge immunity test (IEC1000-4-2), the product assures the minimum endurance of 8 kV.
- Capacitance is small with 10 pF (at VR = 0 V, f = 1 MHz) between the terminal. It is excellent in the frequency characteristic.
- With 4 elements mounted (common anode) in the 5-pin super mini mold package, that product can cope with more high density assembling.

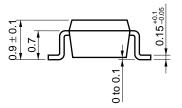
APPLICATIONS

 External interface circuit ESD absorption in the high-speed data communication bus such as USB.

PACKAGE DIMENSIONS

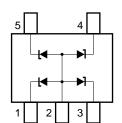
(in millimeters)





(5-pin super mini mold)

PIN CONNECTION



- 1: K1 Cathode 1
- Anode (Common)
- 3: K2 Cathode 2
- Cathode3
- 5: K4 Cathode4

MAXIMUM RATINGS ($T_A = 25^{\circ}C$)

Junction Temperature

200 mW **Power Dissipation** (Total) P_RSM Surge Reverse Power $2W (t = 10 \mu s, 1 \text{ pulse})$ Fig.5

150°C

Τį Storage Temperature -55°C to +150°C Tstq



ELECTRICAL CHARACTERISTICS ($T_A = 25$ °C) (A-K1, A-K2, A-K3, A-K4)

Type No	Breakdown Voltage ^{Note} 1 V _{BR} (V)			Dynamic Note 2 Impedance $Z_z(\Omega)$		Reverse Leakage I _R (µA)		Capacitance Ct (pF)		ESD Voltage ^{Note 3} (kV)	
	MIN.	MAX.	I⊤ (mA)	MAX.	I⊤ (mA)	MAX.	V _R (V)	TYP.	Test Condition	MIN.	Test Condition
NNCD5.6LH	5.3	6.3	5	80	5	5	2.5	10	V _R = 0 V	8	C = 150 pF
NNCD6.2LH	5.7	6.7	5	50	5	2	3.0	8	f = 1 MHz	8	R = 330 Ω Contact
NNCD6.8LH	6.2	7.1	5	30	5	2	3.5	7		8	discharge

Notes 1. Tested with pulse (40 ms)

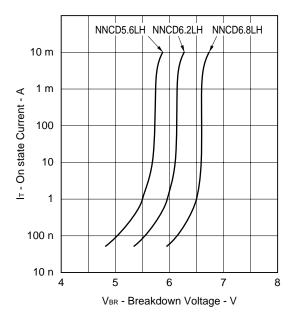
- 2. Z_z is measured at I_T given a small A.C. signal.
- 3. ESD voltage is measured based on the IEC1000-4-2 test on electromagnetic interference (EMI).

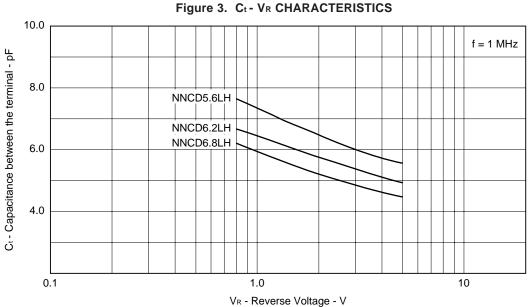
TYPICAL CHARACTERISTICS ($T_A = 25^{\circ}C$)

Figure 1. P - TA RATING

P - Power Dissipation - mW T_A - Ambient Temperature - °C

Figure 2. It - VBR CHARACTERISTICS (A - K1, A - K2, A - K3, A - K4)





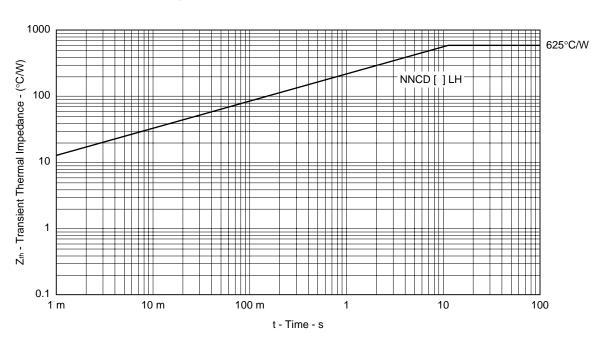
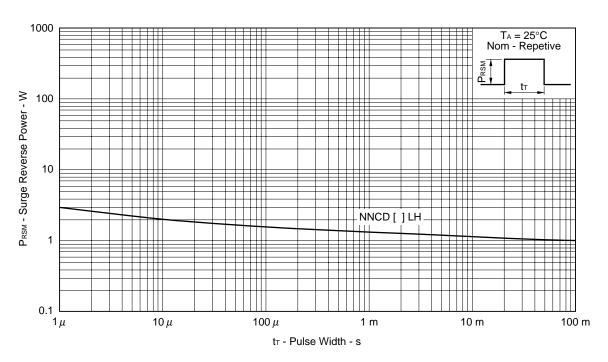


Figure 4. TRANSIENT THERMAL IMPEDANCE







REFERENCE

Document	Document No.		
NEC semiconductor device reliability/quality control system	C11745E		
NEC semiconductor device reliability/quality control system	MEI - 1201		
Quality grade on NEC semiconductor device	C11531E		
Semiconductor device mounting technology manual	C10535E		

[MEMO]

[MEMO]

No part of this document may be copied or reproduced in any form or by any means without the prior written consent of NEC Corporation. NEC Corporation assumes no responsibility for any errors which may appear in this document.

NEC Corporation does not assume any liability for infringement of patents, copyrights or other intellectual property rights of third parties by or arising from use of a device described herein or any other liability arising from use of such device. No license, either express, implied or otherwise, is granted under any patents, copyrights or other intellectual property rights of NEC Corporation or others.

While NEC Corporation has been making continuous effort to enhance the reliability of its semiconductor devices, the possibility of defects cannot be eliminated entirely. To minimize risks of damage or injury to persons or property arising from a defect in an NEC semiconductor device, customers must incorporate sufficient safety measures in its design, such as redundancy, fire-containment, and anti-failure features.

NEC devices are classified into the following three quality grades:

"Standard", "Special", and "Specific". The Specific quality grade applies only to devices developed based on a customer designated "quality assurance program" for a specific application. The recommended applications of a device depend on its quality grade, as indicated below. Customers must check the quality grade of each device before using it in a particular application.

Standard: Computers, office equipment, communications equipment, test and measurement equipment, audio and visual equipment, home electronic appliances, machine tools, personal electronic equipment and industrial robots

Special: Transportation equipment (automobiles, trains, ships, etc.), traffic control systems, anti-disaster systems, anti-crime systems, safety equipment and medical equipment (not specifically designed for life support)

Specific: Aircrafts, aerospace equipment, submersible repeaters, nuclear reactor control systems, life support systems or medical equipment for life support, etc.

The quality grade of NEC devices is "Standard" unless otherwise specified in NEC's Data Sheets or Data Books. If customers intend to use NEC devices for applications other than those specified for Standard quality grade, they should contact an NEC sales representative in advance.

Anti-radioactive design is not implemented in this product.

This datasheet has been download from:

www.datasheetcatalog.com

Datasheets for electronics components.